APRIL 2023 APRIL 2023

25,994

INMATE PROGRAMS

ADCRR assesses recidivism risk and programming needs during intake. Assessment results, along with sentence structure are used to prioritize inmate programmatic goals and placement.

These figures represent a snapshot in time and do not include inmates who have already completed the programs.

Program Enrollment	Sub-Total	TOTAL
ADCRR Education		4,049
Functional Literacy	1,503	
High School Equivalency	1,381	
Special Education	41	
Career & Technical Education	1,124	
Tablet Based College		568
Addiction Treatment *		685
Sex Offender Treatment		144
Self-Improvement		2,906
Work Programs		17,642
Arizona Correctional Industries		
 Labor Contracts 	792	
 Owned & Operated 	651	
Intergovernmental Agreements	1,205	
Work Incentive Pay Program	14,994	

Total Program Enrollments **

*79.1% of inmates assessed at intake have significant substance abuse histories. **Inmates may be enrolled in more than one program.

INMATE COMMUNITY RESTITUTION

AZ COMMUNITY PROJECTS	This Month	FY YTD
Fire Crew Hours	16,426	177,358
Public Sector Work Crew Hours	88,402	634,064
ADOT Crews Hours	14,281	108,796
AZ CRIME VICTIMS		
Court Ordered Restitution Collected	\$139,537	\$1,428,825
Victims' Compensation Collected	\$10,156	\$106,342
Victim Notifications of Release	59	782
INMATE HEALTH S	ERVICES	
Hospital Admissions		151
Inmates With: HIV271 Active T	B0 Hepat	itis C…5,845
Inmates Requiring Ongoing Mental	Health Service	s5,786

INMATE CONDUCT / INMATE GRIEVANCES

Inmate / Inmate Assaults34	Inmate Grievances687
Inmate / Staff Assault13 - (17 Pending decision)
Assaults per 1000 Inmates0.382	- (Closed cases only)

INMATE COMMITMENT OFFENSES

INMAIL OC	/WINT WILLIA	OI I LING	TOTAL	0/
OFFENSE	US Citizens Cr		TOTAL	%
Arson	148	9	157	0.5%
Assault	4,542	199	4,741	13.9%
Auto Theft	1,715	26	1,741	5.1%
Burglary/Criminal Trespass	1,724	43	1,767	5.2%
Child/Adult Abuse	275	16	291	0.9%
Child Molestation	1,136	263	1,399	4.1%
Criminal Damage	119	5	124	0.4%
Domestic Violence	144	2	146	0.4%
Drug Possession (All)	1,604	21	1,625	4.8%
Marijuana Only	14	1	15	0.0%
Drug Sales/Trafficking	3,625	595	4,220	12.4%
DUI	928	76	1,004	2.9%
Escape	91	1	92	0.3%
Forgery	152	5	157	0.5%
Fraud	154	6	160	0.5%
Identity Theft	221	4	225	0.7%
Kidnapping	1,015	154	1,169	3.4%
Manslaughter/Neg. Homicide	781	63	844	2.5%
Murder	2,995	352	3,347	9.8%
Other	1,408	61	1,469	4.3%
Rape/Sexual Assault	487	63	550	1.6%
Robbery	2,872	133	3,005	8.8%
Sex Offense	2,758	325	3,083	9.0%
Theft	516	6	522	1.5%
Trafficking in Stolen Property	344	4	348	1.0%
Weapons Offense	1,834	38	1,872	5.5%
TOTAL	31,602	2,471	34,073	100.0%
%	92.7%	7.3%		100.0%
INMATE C	RIMINAL HI	STORY		

	US Citizens Cr	im. Aliens	TOTAL	<u>%</u>
Violent Offenders *	22,736	1,720	24,456	71.8%
· Current	19,435	1,667	21,102	61.9%
· Historical	3,301	53	3,354	9.8%
Non-Violent Offenders	8,866	751	9,617	28.2%
TOTAL	31,602	2,471	34,073	100.0%

^{*} Total Violent Offenders; includes offenders of a non-violent statute who have used a weapon or caused an injury

	US Citizens Ci	rim. Aliens	TOTAL	%
Prior ADCRR Prison Term	16,457	366	16,823	49.4%
First ADCRR Prison Term	15,145	2,105	17,250	50.6%
TOTAL	31,602	2,471	34,073	100.0%

The Arizona Department of Corrections Rehabilitation and Reentry

Ryan Thornell, Ph.D. Director

CORRECTIONS AT A GLANCE



APRIL 2023

This report contains preliminary statistics as of the end of the month. Changes/updates will be posted on the ADCRR website. Please refeto the online reports for the most current data.

For further information, contact:

Arizona Department of Corrections Rehabilitation and Reentry 701 East Jefferson Street Phoenix, Arizona 85034 602-542-5497

https://corrections.az.gov

This document is available in alternative formats by contacting Central Office Public Access: 602-542-5886

5/8/2023

ADCRR CENSUS

*OP CAP: Operating Capacity Beds = Rated Beds + Temporary Beds

Of One operating departing beds - Nated beds 1 Temporary beds				
FACILITY	RATED	TEMP	OP CAP*	POP
MALE - STATE				
ASPC-Douglas	1,805	140	1,945	1,333
ASPC-Eyman	4,493	2,139	6,632	4,714
ASPC-Phoenix	552	202	754	610
ASPC-Lewis	5,093	870	5,963	3,199
ASPC-Safford	1,703	160	1,863	1,605
ASPC-Tucson	4,600	516	5,116	4,544
ASPC-Winslow	1,626	0	1,626	868
ASPC-Yuma	4,350	340	4,690	4,185
STATE TOTAL	24,222	4,367	28,589	21,058
PRIVATE TOTAL	10,606	562	11,168	9,896
MALE - TOTAL	34,828	4,929	39,757	30,954
FEMALE - STATE				
ASPC-Douglas	100	0	100	0
ASPC-Lewis	11	0	11	0
ASPC-Perryville	4,214	141	4,355	3,119
FEMALE -TOTAL	4,325	141	4,466	3,119
PRISON TOTAL	5,070	44,223	34,073	
COMMUNITY SUPERVI	SION OFFE	NDERS		5,195
ADCRR TOTAL	•			39.268

INMATE BED CAPACITY & POPULATION DETAIL

CATEGORY	MALE	FEMALE	TOTAL
Operating Capacity Beds	39,733	4,466	44,199
Inmate Population	30,954	3,119	34,073
Temporary Beds	4,905	141	5,046
Actual Bed Surplus / (Deficit)	3,874	1,206	5,080
Month's Admissions	1,022	144	1,166
Month's Releases	950	160	1,110
Month's Growth	72	(16)	56

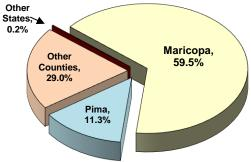
(*Releasees Served an Average of 34 months)

MONTHLY POPULATION CHANGE



Snap-shot of Population on Last Day of Each Month

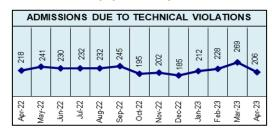
COMMITTED POPULATION BY COUNTY OF CONVICTION



ADCRR HAS ADMITTED 12,418 INMATES FY 2023 YEAR TO DATE



ADCRR HAS RELEASED 11,716 INMATES FY 2023 YEAR TO DATE



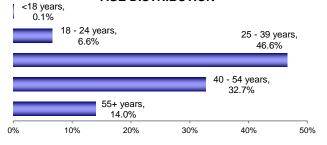
SPECIAL POPULATION GROUPS

SENTENCE TYPE	MALE	FEMALE	IOIAL
Death Row	107	3	110
Minors	29	0	29
Veterans	1,608	22	1,630

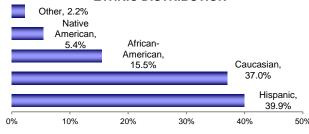
CITIZENSHIP / GENDER DISTRIBUTION

	MALE	FEMALE	TOTAL	%
US Citizens	28,555	3,047	31,602	92.7%
Crim Aliens	2,399	72	2,471	7.3%
TOTAL	30,954	3,119	34,073	100.0%
%	90.8%	9.2%		100.0%

AGE DISTRIBUTION



ETHNIC DISTRIBUTION



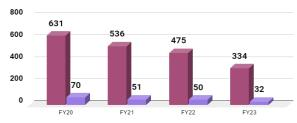
TOTAL STAFF ASSAULTED PER 1000 INMATES



Through 4-30-23 ADCRR and Contract Beds**Closed cases only**

Assaults Assaults with Injury

TOTAL STAFF ASSAULTED



Through 4-30-23 ADCRR and Contract Beds**Closed cases only**

FY Assaults FY Assaults with Injury

ADCRR CONSTITUENT CONTACTS

ADCRR PERSONNEL ON MILITARY LEAVE

ADCRR PERSONNEL ON MILITARY STANDBY

1,496 56 25