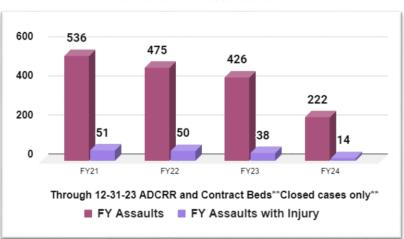


# ARIZONA DEPARTMENT OF CORRECTIONS, REHABILITATION AND REENTRY Inmate Assault, Self-Harm, & Mortality Data

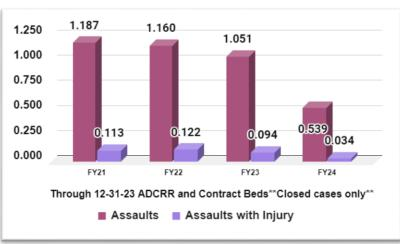
TOTAL STAFF ASSAULTED – WITH INJURY									
Case Type	FY21	FY22	FY23	*FY24					
Closed Cases	537	446	406	222					
Pending Decision	0	21	20	22					
Totals	537	467	426	244					

## FY 2024 as of 12/31/2023

\*FY 2024 as of 12/31/2023



#### TOTAL STAFF ASSAULTED



### **TOTAL STAFF ASSAULTED PER 1000 INMATES**

\*FY 2024 - Contract Beds represent the lowest custody level (minimum) and two medium security units.

#### INMATE ON STAFF ASSAULTS CASE SUBMISSION AND DISPOSITION

FISCAL YEAR		FY21		Y22	F	FY23	*FY24		TOTAL	TOTAL
Submitted for Prosecution		62	90 77 37				37	266	PERCENT	
Convictions	48	77.4%	46	51.1%	19	24.7%	0	0.0%	113	42.5%
Indicted - Pending Disposition	3	4.8%	20	22.2%	22	28.6%	2	5.4%	47	17.7%
Declined/Dismissed	9	14.5%	15	16.7%	6	7.8%	2	5.4%	32	12.0%
Pending CA Decision	2	3.2%	9	10.0%	30	39.0%	33	89.2%	74	27.8%
TOTAL	62	100.0%	90	100.0%	77	100.0%	37	100.0%	266	100.0%

\*FY 2024 as of 12/31/2023

Includes ADCRR and Contract Beds

CA – County Attorney

Of the 113 convictions since FY 2021, 52 (46%) resulted in sentences to be served consecutively; and 30 (27%) resulted in sentences to be served concurrently; and 31 (27%) convictions not yet sentenced.

Fiscal Year	Disciplinary	Serious Incident Report (SIR)	Disciplinary per SIR		
FY21	537	589	0.91		
FY22	446	514	0.87		
FY23	406	504	0.81		
*FY24	222	398	0.56		
	1,611	2,005			

#### INMATE DISCIPLINARY ACTIONS RESULTING FROM STAFF ASSAULT

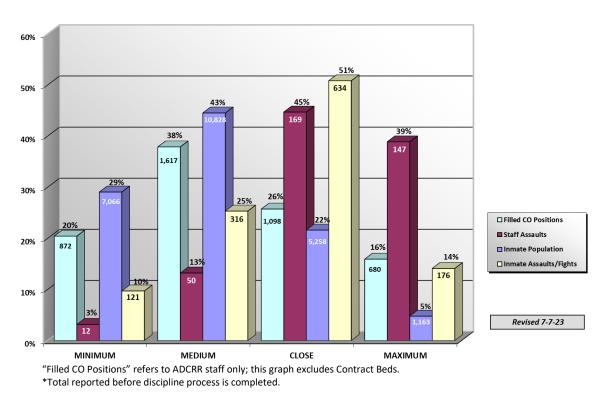
\*FY 2024 as of 12/31/2023; does not include cases that are pending Includes ADCRR and Contract Beds

	FY21	FY22	FY23	FY24
ADCRR	1,353	1,168	1,247	941
**Contract Beds	127	112	189	187
Totals	1,480	1,280	1,436	1,128

#### INMATE ON INMATE ASSAULTS AND FIGHTS

\*FY 2024 as of 12/31/2023

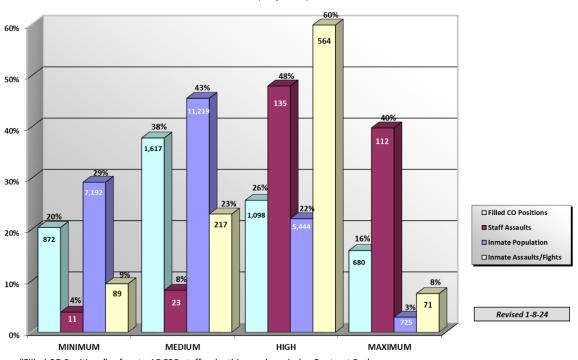
\*\*Contract Beds represent the lowest custody level (minimum) and two medium security units.



#### Population and Assault-Fight Comparison FY 2023

#### **Population and Assault-Fight Comparison**

FY 2024 (Through 12-31-23)



"Filled CO Positions" refers to ADCRR staff only; this graph excludes Contract Beds.

<sup>\*</sup>Total reported before discipline process is completed.

#### INMATE SELF-INJURIOUS BEHAVIOR AND SUICIDE ATTEMPTS

Because not all acts of inmate self-harm are suicide attempts, the Arizona Department of Corrections, Rehabilitation and Reentry (ADCRR) has adopted a new method of counting acts of inmate self-harm as of July 2018. This would include any level of lethality (superficial, moderate, serious, etc.) Based on a review by medical/mental health staff, these incidents will now be categorized as one of the following, based on the definitions below:

- Self-Injurious Behavior Any act of self-harm without the intention to end one's life.
- Suicide Attempt Any act of self-harm with the intention to end one's life.

This distinction will allow ADCRR to better understand these incidents and continue to refine prevention techniques. The table below displays the new content and format for this information moving forward.

EV.	Se	elf-Inj	juriou	us Be	hav	ior		Sui	cid	e Att	emp	ot	Unknown	Suicide TOTALS	TOTALC
FY	С	0/I	В	H/S	м	Total	С	0/I	В	H/S	Μ	Total	Unknown	Suicide	TOTALS
FY21	850	239	484	98	13	1684	15	6	2	29	0	52	0	10	1746
FY22	679	207	367	67	13	1333	18	12	0	40	1	71	0	10	1414
FY23	756	328	397	90	0	1571	9	11	0	15	0	35	0	5	1611
FY24*															
Jul-23	105	30	31	4	0	170	1	2	0	2	0	5	0	2	177
Aug-23	88	29	45	8	0	170	1	0	0	2	0	3	0	0	173
Sep-23	72	46	32	4	0	154	1	0	0	0	0	1	0	0	155
Oct-23	65	33	44	3	0	145	1	1	0	2	0	4	0	0	149
Nov-23	44	22	51	3	0	120	0	0	0	0	0	0	0	1	121
Dec-23	67	44	25	6	0	142	1	0	1	1	0	3	0	3	148

\*FY 2024 Data collected as of 12/31/2023. Includes ADCRR and Contract Beds

C: Cutting/Burning/Biting: Any act of self-harm through inflicting cuts, burns, or bites to the skin's surface; includes any level of lethality (superficial, moderate, serious, etc.)

O/I: Overdose/Ingestion/Insertion: Ingesting, Any act of self-harm through ingesting/inserting of substances (drugs, medications, non-edible, etc.) or foreign bodies.

B: Blunt Force: Any act of self-harm through blunt force (hitting self, head banging, kicking, jumping, etc.)

- H/S: Hanging/Strangulation: Any act of self-harm through restricting, blocking, or limiting the breathing function/ability (hanging, strangulating, choking, etc.)
- M: Miscellaneous: All other acts of self-harm not otherwise captured in the above categories.

TYPE	FY 21	FY 22	FY 23	FY 24*	Total
Natural Causes	134	118	102	42	396
Suicide	10	10	5	6	31
Accidental	7	19	17	7	50
Homicide	2	1	3	0	6
TOTAL	153	148	127	55	483
**ADP	37,780	34,324	33,773	**34,422	

#### INMATE DEATHS BY YEAR AND CAUSE

\*FY 2024 as of 12/31/2023. Includes ADCRR and Contract Beds

\*\*Actual inmate population as of 12/31/2023. ADP – Average Daily Population (for Fiscal Year) Cause of death figures are subject to change based on official medical examiner reports, which may be issued in a subsequent month.